

Engineered Solutions. Trusted Results.

### FOAM-TITE COMPRESSION SEALS

Seamless compression seals are nearly 100% closed cell to prevent water from penetrating the foam cell structure. The extruded skin provides a unique UV resistant barrier with design features that enhance the weather strip's sealing performance.

AmesburyTruth uses a wide range of materials and manufacturing technologies to meet the fenestration market's form, fit, and function requirements. Our trusted brands such as Foam-Tite have serviced the industry for over 50 years!

#### **ENGINEERED FOR PERFORMANCE**

- Achieves AAMA 702 Class "A" Extra High-Performance Certification
- Minimal compression load deflection (CLD)
- Low water absorption
- Proven technology-extruded TPE
- Closed cell foam construction

#### DEVELOPED FOR MANUFACTURING

- Rigid kerf for easy installation
- Capable of corner welding
- 100% recyclable

#### CULTIVATED FOR THE ENVIRONMENT

Contains no hazardous chemicals





### **AMESBURYTRUTH ADVANTAGES**

### RELIABLE PARTNER


- Our design engineers will collaborate to match your needs
- In-house tool design and manufacturing makes us a one-stop shop
- North American manufactured
- Reeled or cut length options
- Quality you can count on

### **COLORS**



## **PRO SLIP II**

- Low friction "stripes"
- Excellent coefficient of friction properties
- Great for sliding applications
- Abrasion resistant
- Can be incorporated into most profiles



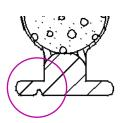
## **IN-LINE TOOLING**

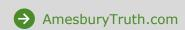
- In-house tool design and manufacture
- Reduces labor requirements for inserting weatherstrip
- In stock replacement inventory for wearable parts



## **NOTCHED DESIGN**

- Aids with in-line insertion
- Allows for easy after-market replacement
- Available on 32401, 32402, 32404, 32407







## **KERF MOUNT**



reach .250"



reach .270"



reach .285"



reach .300"



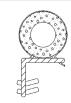
reach .320"



reach .320"



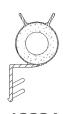
reach .335"



reach .360"



reach .360"



reach .374"



reach .551"

# **KERF MOUNT BULBS**



reach .200"



reach .200"



reach .200"



reach .220"



reach .250"



reach .250"



reach .250"



reach .250"



reach .275"



reach .280"



reach .300"



reach .300"



reach .300"



reach .300"



reach .300"



reach .320"



reach .320"



reach .320"



reach .375"



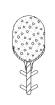
reach .400"



## **C2**



**12299** reach .200"



**12290** reach .320"



**12328** reach .325"



**12300** reach .405"



#### **LEARN MORE - C2**

- Features the look and feel of EPDM but has improved shape control, stiffer carrier and versatile design
- Lacks full TPV skin coating to allow fold around corners with minimal creasing, eliminating the need for mitered corners, while reducing leaks and stiffening
- Not just for cornering good for traditional compression applications as well
- Softer than fully coated products

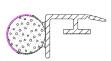
### .187" BACKER CLAD FT



**32804** reach .250"



**32806** reach .300"



**32821** reach .300"



**32824** reach .375"

## KERF MOUNT CLAD FT



**12802** reach .200"

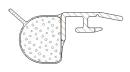


**12804** reach .250"

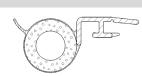
#### **LEARN MORE - CLAD FT**

- Patented TPV foam core that boasts a low friction surface
- Engages with low compression force
- Excellent foam recovery
- UV stable
- Great for sliding applications
- Available on spools or cut to length
- Bright White, Tan and Black color options

# **OFF-SET .187" SNAP-IN BACKER**



**32711** reach .320"



**32708** reach .400"



# **POCKET SEALS**



52031 reach .180"



reach .200"



reach .225"



52311 reach .255"



52044 reach .300" reach .370"





reach .375"



reach .385"



52047 reach .390"

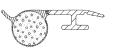


52048 reach .640"

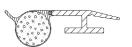
# **OFF-SET T-SLOT BULB .187" BACKER**



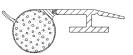
32717 reach .200"



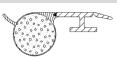
32682 reach .250"



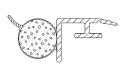
32695 reach .250"



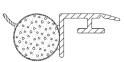
32696 reach .300"



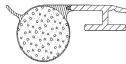
32684 reach .300"



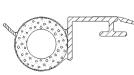
32690 reach .300"



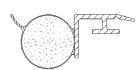
32687



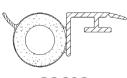
32697 reach .350"



32654 reach .400"



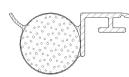
32688 reach .400"



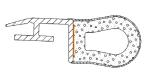
32692 reach .400"



32642 reach .435"



32689 reach .450"



32716 reach .520"

# **UPRIGHT T-SLOT BULB .270" BACKER**



32006 reach .200"



reach .250"



32013 reach .275"



32097 reach .275"



32008 reach .300"



32009 reach .375"



32309 reach .405"



# **UPRIGHT T-SLOT .187" BACKER**



reach .200"



reach .250"



reach .250"



reach .250"



reach .275"



reach .275"



reach .300"



reach .300"



reach .300"



reach .320"



reach .350"



reach .350"



reach. 350"



reach .375"



reach .375"



reach .400"



reach .405"



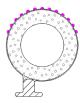
reach .425"



reach .500"



reach .560"



reach .589"



reach .590"

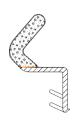
## **DOOR SEALS**



reach .380"



reach .400"



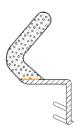
reach .500"



reach .500"



reach .500"



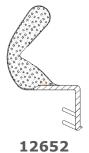
reach .625"



reach .650"



reach .650"



reach .730"

## **IN-LINE INSERTION**



reach .180"



reach .180"



reach .187"



reach .220"



reach .225"



reach .225"



reach .280"



reach .350"

